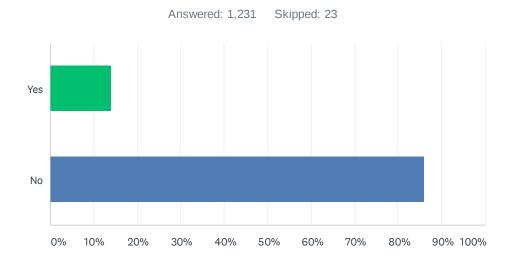
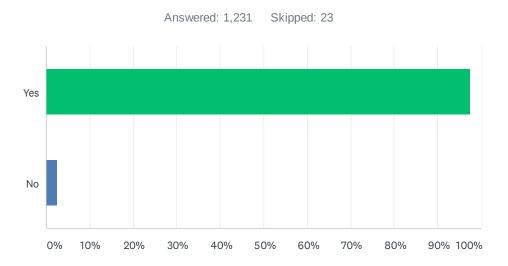
Do you believe your current learning model is equitably meeting the needs of all students?



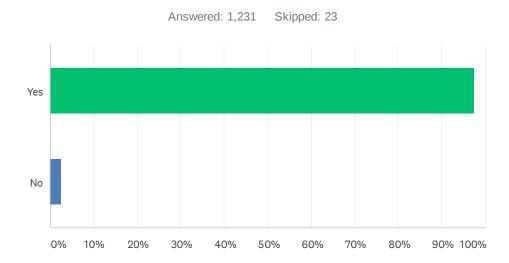
ANSWER CHOICES	RESPONSES	
Yes	13.97%	172
No	86.03%	1,059
TOTAL		1,231

Based on the current prevalence of COVID in your community and public health guidelines, do you think all staff should be mandated to wear masks?



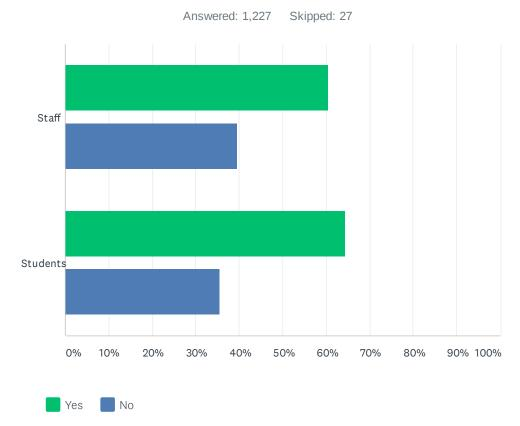
ANSWER CHOICES	RESPONSES	
Yes	97.56%	1,201
No	2.44%	30
TOTAL		1,231

Based on the current prevalence of COVID in your community and public health guidelines, do you think all students should be mandated to wear masks?



ANSWER CHOICES	RESPONSES	
Yes	97.40%	1,199
No	2.60%	32
TOTAL		1,231

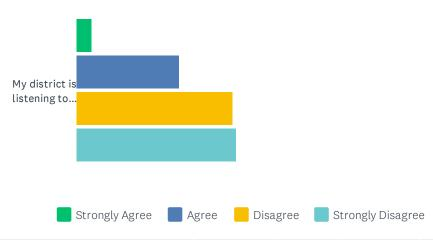
Do you feel your district provided enough PPE to protect:



	YES	NO	TOTAL	WEIGHTED AVERAGE	
Staff	60.53% 713	39.47% 465	1,178	1.3	39
Students	64.43% 786	35.57% 434	1,220	1.3	36

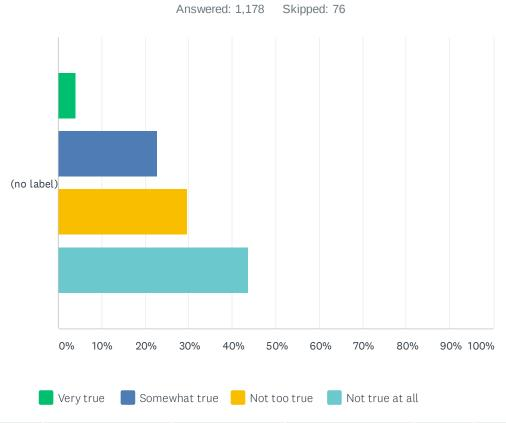
Please rank how you feel regarding the following statements:

Answered: 1,218 Skipped: 36



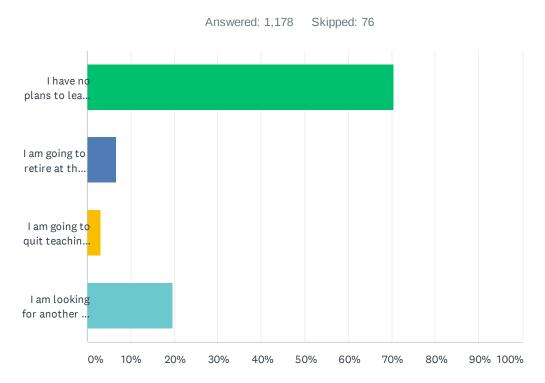
	STRONGLY AGREE	AGREE	DISAGREE	STRONGLY DISAGREE	TOTAL	WEIGHTED AVERAGE
My district is listening to educator input as it relates to COVID-19	3.46% 42	23.74% 288	36.03% 437	36.77% 446	1,213	3.06

I have enough plan time to prepare for my teaching workload.



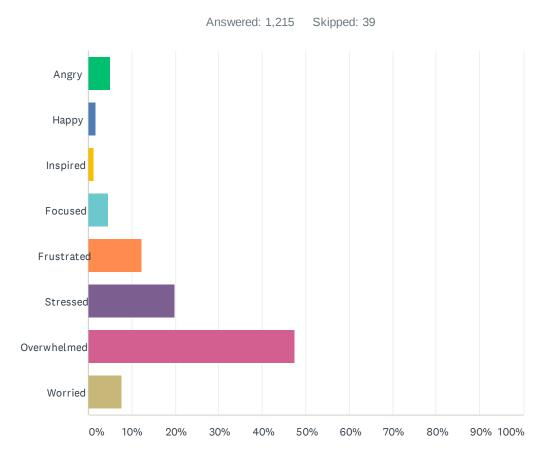
	VERY TRUE	SOMEWHAT TRUE	NOT TOO TRUE	NOT TRUE AT ALL	TOTAL	WEIGHTED AVERAGE
(no label)	3.90% 46	22.84% 269	29.63% 349	43.63% 514	1,178	3.13

How has the COVID pandemic affected your long-term professional planning?



ANSWER CHOICES	RESPONSES	
I have no plans to leave the classroom in the next 5 years.	70.54%	831
I am going to retire at the end of this school year	6.62%	78
I am going to quit teaching at the end of this school year	3.23%	38
I am looking for another job and will leave teaching as soon as I find one	19.61%	231
TOTAL		1,178

What is ONE word you would use to describe your predominant feeling about teaching right now?



ANSWER CHOICES	RESPONSES	
Angry	5.10%	62
Нарру	1.65%	20
Inspired	1.15%	14
Focused	4.61%	56
Frustrated	12.26%	49
Stressed	19.84%	41
Overwhelmed	47.57% 5	78
Worried	7.82%	95
TOTAL	1,2	15